

# REGUANGULAR HEATED WE



Hatco Heat-Max Rectangular Heated Wells are specially designed to hold a wide variety of foods, including soups, curry, gravies and a variety of toppings, providing flexibility. A variety of optional adapter kit provides different operation needs.

The temperature is monitored by an electronic controller for optimum results. All units are equipped with a control panel featuring three temperature set points from 50°C to 100°C and an energy saving low power mode that saves electricity during off-peak hours. Heat is evenly distributed throughout the unit to hold foods at desired temperatures and the insulated stainless steel design provides easy maintenance and durable performance.



## FEATURES INCLUDE:

- Three temperature set points from 50°C to 100°C.
- Energy saving low power mode.
- Insulated stainless steel design.
- "Anti-Drip" design of well edge prevents water, sauce and condensation from flowing to the outside of unit.
- Four optional adapter kit for soup kettle, sauce warmer, steam warming and reheating pre-cooked pasta.
- Drain for easy cleaning and maintenance.
- Available in freestanding or built-in models.

A full range of accessories are available including S/S baskets and steamers for specific requirements



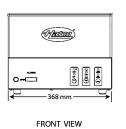


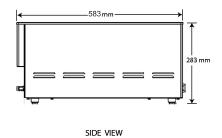
Model RCTHW-1 with optional Soup Kettle Adaptor

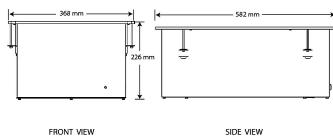




## **HEAT-MAX** HEATED WELLS Models RCTHW-1E, RCTHW-1B







#### **Model RCTHW-1E**

### **SPECIFICATIONS**

Model	Type of well	KW	Shipping Weight
RCTHW-1E	Rectangular Single Well	3kw	10kg
RCTHW-1B	Rectangular Single Built-in	3kw	11kg

NOTE: RCTHW-1B AVAILABLE TO ORDER ONLY

15A GPO required

#### **Model RCTHW-1B**

#### **DIMENSIONS**

RCTHW-1E: 368W x 611D x 283H mm RCTHW-1B: 368W x 582D x 226H mm

## **WELL DIMENSIONS:**

305W x 510L x 160D mm

#### **CUT-OUT DIMENSIONS**

RCTHW-1B: Unit 335W x 550D mm

Control Box 141W x148H mm

Control Box 144W x132H mm



240 volts, 50/60Hz, Single Phase

#### **CORD LOCATION**

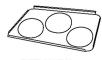
Back side of unit. Supplied with 15A plug

#### **PLUG CONFIGURATIONS**



## **ACCESSORIES**

- Sauce Warmer Adapter
- ☐ Soup Kettle Adapter
- Steamer Plate
- ☐ Pasta Cooker Tray
- ☐ Stainless Steel Noodle Basket
- ☐ 4 Liter (4 Quart) Sauce Pan w/Lid
- ☐ 7 Liter (7 Quart) Soup Pan w/Lid



RCTHW-SW Sauce Warmer Adapter



**RCTHW-SK** Soup Kettle Adapter



RCTHW-SP Steamer Plate



**Control Box** 

Pasta Cooker Tray







RCTHW-7Q

7 Litre (7 Quart) Soup Pan w/Lid



Stainless Steel Noodle Basket 125mm dia. (6 required per unit)



4 Litre (4 Quart) Sauce Pan w/Lid